Chem European Journal of Chemistry

Check for updates



View Journal Online View Article Online

Synthesis and crystal structure determination of a new 1D polymer adduct of 1,2-di(pyridin-4-yl)ethane, based on B-N dative bonded eight-membered cyclo-1,3,3,5,7,7-hexaphenyl-1,5-dibora-3,7-disiloxane

Okpara Sergeant Bull 🕩 * and Chioma Don-Lawson 🕩

Department of Chemistry, Rivers State University, Nkpolu-Oroworukwo, Port Harcourt, PMB 5080, Nigeria

* Corresponding author at: Department of Chemistry, Rivers State University, Nkpolu-Oroworukwo, Port Harcourt, PMB 5080, Nigeria. e-mail: bull.okpara@ust.edu.ng (O.S. Bull).

RESEARCH ARTICLE



0.5155/eurichem.15.4.325-331.2597

Received: 19 September 2024 Received in revised form: 8 November 2024 Accepted: 10 November 2024 Published online: 31 December 2024 Printed: 31 December 2024

KEYWORDS

1D polymer Diphenylsilanediol Phenylboronic acid Cyclodiboradisiloxane 1,2-Di(pyridin-4-yl)ethane B-N dative-bonded-adduct

ABSTRACT

A novel 1D polymer of 1,2-di(pyridin-4-yl)ethane (L1), connected via B-N dative-bonded adduct with an eight-membered cyclo-1,3,3,5,7,7-hexaphenyl-1,5-dibora-3,7-disiloxane [Ph₆B₂Si₂O₄]·L₁ was synthesized and characterized. The new compound [Ph₆B₂Si₂O₄]·L₁ was prepared by the reaction of cyclo-1,3,3,5,7,7-hexaphenyl-1,5-dibora-3,7-disiloxane and bis(pyridyl)ethane in a mixture of diethyl ether and petroleum ether solvents at reflux. The 1D polymer [Ph₆B₂Si₂O₄]·L₁ was characterized by single-crystal X-ray diffraction, nuclear magnetic resonance, and FT-IR spectroscopy. The single crystal X-ray diffraction studies reveal that the aforementioned compound crystalized in the monoclinic crystal system with a centrosymmetric space group of $P2_1/n$ (no. 14), a = 16.5378(4) Å, b = 12.6201(3) Å, c = 12.6201(3)20.4904(5) Å, β = 96.689(2)°, V = 4247.43(18) Å³, Z = 4, T = 173.0 K, μ (MoK α) = 0.130 mm⁻¹, *Dcalc* = 1.233 g/cm^3 , 14630 reflections measured ($4.96^\circ \le 20 \le 56.424^\circ$), 8424 unique (*R*_{int}) = 0.0235, R_{sigma} = 0.0460) which were used in all calculations, the final R_1 was 0.0455 (I > $2\sigma(I)$ and wR_2 was 0.1201 (all data). Furthermore, the compound exhibits various noncovalent interactions in the crystal packing, such as intermolecular and intramolecular, as well as hydrogen bonding. This study demonstrates the potential for making novel materials via the combination of cyclodiboradisiloxanes (Lewis acid) and nitrogencontaining ligands (Lewis bases).

Journal website: www.eurjchem.com Cite this: Eur. J. Chem. 2024, 15(4), 325-331

1. Introduction

In recent decades, cyclodiboradisiloxanes and their derivatives as a class of organoborasilicon compounds have garnered great attention due to their exceptional structural architecture, magnetic properties, electronic properties, optical properties, quasiaromatic character, as well as their aptitude for the formation of extended intramolecular and intermolecular interactions [1]. These groups of compounds consist of mainly alkyl Si-O-B and O-B-O ring systems in which the boron centres (if tricoordinated) are further ligated with Lewis bases such as pyridines, phosphines, carboxylates, ethers, arylsulphides, thioethers, imines, oximes etc. leading to the formation of B-N, B-P, B-O, B-S and so forth dative bonds, which imparts remarkable stability and reactivity. The presence of silicon and oxygen atoms within the cyclodiboradisiloxane affords the framework with unusual high elasticity and plasticity when subjected to sudden and slow stress. Boronnitrogen adducts, which as those formed between cyclodiboradisiloxanes and nitrogen-containing ligands, have shown great potential applications in various fields, such as: conductive polymers for advanced energy devices, catalysis, carbon capture, gas separation, and adsorption, lightweight,

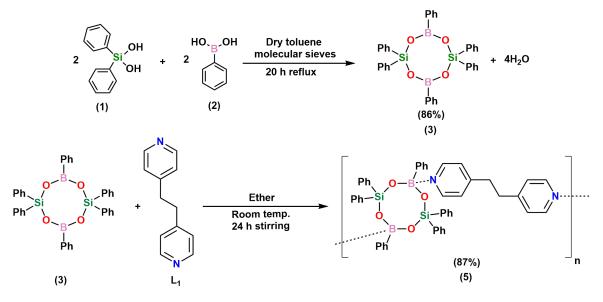
high-strength materials for application in spacecraft, pharmaceuticals, and drug delivery. The ability to form stable covalent bonds between boron and nitrogen atoms enables the creation of novel materials with tailored properties. Furthermore, polymers, in particular, have revolutionized modern technology, finding applications in everything from packaging materials to advanced electronics. The development of novel polymers with unique properties, such as conductivity, luminescence, or stimulus responsiveness, is an active area of research [2]. The incorporation of cyclodiboradisiloxanes and boron-nitrogen adducts into polymer backbones or side chains offers a promising route to the preparation of materials with enhanced performance and functionality [3-10]. Regardless of the functions and uses of these borasiloxane materials, as well as their promising future prospects, only a few of these materials are available in the literature [4,11-15]. This dearth of literature and materials could be due to the availability of a handful of commercially available silanols, difficulties in structural modification of available materials, and problems of stability. The methods for the preparation of these materials are discussed in detail in the literature [4,7,14,16]. However, the method used in this study is similar to that described in the literature [4], in which molecular sieves were used to remove

European Journal of Chemistry

ISSN 2153-2249 (Print) / ISSN 2153-2257 (Online) - Copyright © 2024 The Authors - Atlanta Publishing House LLC - Printed in the USA. This work is published and licensed by Atlanta Publishing House LLC - CC BY NC - Some Rights Reserved. https://dx.doi.org/10.5155/eurichem.15.4.325-331.2597

Table 1. Crystal data and structure refinement for [Ph₆B₂Si₂O₄]·L₁ (5).

Table 1. Crystal data and structure refinement for $ Ph_6B_2Si_2O_4 \cdot L_1(5)$.	
Empirical formula	$C_{48}H_{42}B_2N_2O_4Si_2$
Formula weight (g/mol)	788.63
Temperature (K)	173.0
Crystal system	Monoclinic
Space group	<i>P</i> 2 ₁ /n
a, (Å)	16.5378(4)
b, (Å)	12.6201(3)
c, (Å)	20.4904(5)
α (°)	90
β (°)	96.689(2)
γ (°)	90
Volume (Å ³)	4247.43(18)
Ζ	4
ρ_{calc} (g/cm ³)	1.233
μ (mm ⁻¹)	0.130
F(000)	1656.0
Crystal size (mm ³)	$0.6 \times 0.32 \times 0.18$
Radiation	MoKα (λ = 0.71073)
20 range for data collection (°)	4.96 to 56.424
Index ranges	-21 ≤ h ≤ 14, -16 ≤ k ≤ 15, -26 ≤ l ≤ 21
Reflections collected	14630
Independent reflections	8424 [R _{int} = 0.0235, R _{sigma} = 0.0460]
Data/restraints/parameters	8424/0/523
Goodness-of-fit on F ²	1.025
Final R indexes [I≥2σ (I)]	$R_1 = 0.0455$, $wR_2 = 0.1070$
Final R indexes [all data]	$R_1 = 0.0682, wR_2 = 0.1201$
Largest diff. peak/hole (e.Å ^{.3})	0.77/-0.29



Scheme 1. Synthesis of $(Ph_6B_2Si_2O_4)$ (3) and $[Ph_6B_2Si_2O_4] \cdot L_1$ (5) adduct polymer.

water, as shown in Scheme 1, to obtain the crude compound 3. Compound 3 (Lewis acid) was ligated with 1,2-di(pyridin-4-yl)ethane (L₁) leading to the formation of the aforementioned 1D polymer (5) following a literature procedure [4]. Therefore, the main purpose of the study was to synthesize and determine the crystal structure of a new 1D polymer adduct of 1,2-di(pyridin-4-yl)ethane, based on B-N dative bonded eightmembered cyclo-1, 3, 3, 5, 7, 7-hexaphenyl-1, 5-dibora-3, 7-disiloxane (Ph₆B₂Si₂O₄) (3) as shown in Scheme 1.

2. Experimental

2.1. Chemicals and reagents

All chemicals, reagents, and solvents were purchased from Sigma-Aldrich or Alfa-Aesar and used as received unless otherwise stated. Molecular sieves (1.6 mm rods and 0.4 nm pores) were preheated to dryness in the oven at 120 °C for two weeks prior to use.

2.2. Instrumentation

¹H, ¹³C{¹H}, ¹¹B{¹H}, and ²⁹Si{¹H} NMR spectra were recorded on Bruker AVANCE III HD 400 MHz or 500 MHz spectrometers in CDCl₃ solvent unless otherwise stated. The chemical shifts (δ) for ¹H and ¹³C{¹H}, ²⁹Si{¹H}, and ¹¹B{¹H}, are quoted in ppm with reference to Me₄Si and BF₃OEt₂, respectively. Coupling constants are reported in Hz. Infrared spectra were obtained on a Perkin Elmer Spectrum 100 FTIR Spectrometer operating in ATR mode.

2.3. Synthesis

2.3.1. Synthesis of Ph₆B₂Si₂O₄

In a round bottom flask equipped with a magnetic stirrer bar, diphenylsilanediol (1) (1.082 g, 5.0 mmol) was mixed with 0.609 g (5.0 mmol) of phenylboronic acid (2) in dry toluene (50 mL) and 0.5 g of molecular sieves.

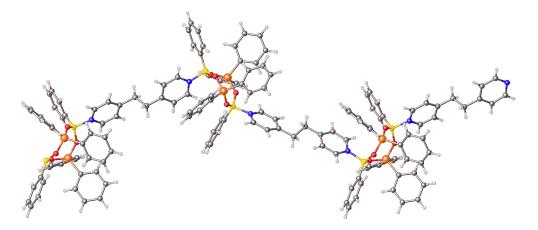


Figure 1. 1-D polymeric structure of compound [Ph₆B₂Si₂O₄]·L₂ (5). Colour identity, Yellow = B, orange = Si, grey = C, blue = N, red= O and white = H.

The mixture was refluxed under N2 for 20 h. Thereafter, the round bottom flask and its contents were allowed to cool to room temperature. The mixture was filtered, and the filtrate was collected. The molecular sieves were washed with dry toluene (3 × 25 mL) followed by filtraton and collection of the filtrate. The filtrates were combined and concentrated under reduced pressure and the solid residue was recrystallized from diethyl ether and petroleum ether (3:1 ratio) to give compound 3. Cyclo-1,3,3,5,7,7-hexaphenyl-1,5-dibora-3,7-disiloxane (3): Colour: White. Yield: 1.30 g, 86%. M.p.: 162.0-163.0 °C (Lit. 161-162 °C [17]). ¹H NMR (500 MHz, CDCl₃, δ, ppm): 7.31-7.54 (m, 18H, m, p-C₆H₅), 7.73-7.75 (m, 8H o-C₆H₅Si), 8.08-8.10 (m, 4H, o-C₆H₅B). ¹³C NMR (125 MHz, CDCl₃, δ, ppm): 127.93, 128.06, 130.60, 131.74, 133.40, 134.12, 135.65 (C₆H₅Si, C₆H₅B). ¹¹B NMR (160 MHz, CDCl₃, δ, ppm): 25.69. ²⁹Si{¹H} NMR (99 MHz, CDCl₃, δ, ppm): -45.00. MS (70 eV, EI, m/z): 604 (M⁺), 527 (M-Ph)+, 423 (M-Ph-PhBO)+, 406 (M-Ph₂SiO)+. FT-IR (ATR, v, cm⁻¹): 3023 (C-H_{Ar}.), 1349 (B-O), 1307 (Si-C str.), 1071 (Si-O str.).

2.3.2. Synthesis of [Ph₆B₂Si₂O₄]·L₁

In a round bottom flask, [Ph₆B₂Si₂O₄] (3) (0.125 g, 0.208 mmol) was dissolved in ether (20 mL) and stirred with a magnetic stirrer bar. In another round bottom flask, 1,2-bis (pyridyl)ethane (L1) (0.038 g, 0.208 mmol) was dissolved in ether (20 mL) and stirred. The [Ph₆B₂Si₂O₄] solution was added to 1,2-bis(pyridyl)ethane while stirring. The reaction mixture was stirred for 24 h during which time a milky solution formed. The removal of ether via filtration yielded a colourless powder. Recrystallisation from CH₂Cl₂:ether (2:1, v:v) through slow evaporation gave colourless crystals after 24 h of [Ph₆B₂Si₂O₄]·L₁(5). Colour: White. Yield: 0.14 g, 87%. M.p.: 196-197 °C. ¹H NMR (500 MHz, CDCl₃, δ, ppm): 2.94 (s, 4H, CH₂CH₂), 7.09-7.10 (m, 4H, m-C₅H₄N), 7.31-7.49 (m, 18H, m, p-C₆H₅), 7.68-7.70 (m, 8H, o-C₆H₅Si), 8.02-8.04 (m, 4H, o-C₆H₅B), 8.55-8.56 (m, 4H, *o*-C₅H₄N). ¹³C NMR (125 MHz, CDCl₃, δ, ppm): 150.64, 148.36, 135.27, 134.32, 134.12, 133.88, 133.59, 131.17, 130.33, 127.90, 127.79, 127.51, 124.06, 33.52. ¹¹B{¹H}, NMR: δ (CDCl₃, 160 MHz): 19.86. ²⁹Si{¹H}, NMR: δ (CDCl₃, 99 MHz): -45.60. FT-IR (KBr, v, cm⁻¹): 3017 (C-H Ar), 1477 (CH₂ scissor), 1412 (B-O), 1379 (C-N), 1251 (CH2 rock), 1114 (CH2 wag), 1073 (Si-0).

3. Results and discussion

Cyclo-1, 3, 3, 5, 7,7 -hexaphenyl-1, 5-dibora-3, 7-disiloxane ($Ph_6B_2Si_2O_4$) (3) was obtained as colourless crystalline solids and readily soluble in nonpolar organic solvents such as benzene and hexane. Compound 3 was characterized using

standard analytical and spectroscopic methods. The ¹H NMR spectrum of compound 3 showed well-resolved resonances for which aromatic proton signals were found within the range of δ 7.31-8.10 ppm, and this range of values is comparable to the values reported in the literature [4,11,17,18]. Furthermore, the ¹³C{¹H} NMR spectrum of compound 3 showed signals for the aromatic carbon atoms in the range of δ 127.93-135.65 ppm, these are also in accordance with the values reported in the literature [4,11,17,18]. The ¹¹B{¹H} NMR of compound 3 showed a broad singlet at δ 25.69 ppm. This value is symbolic of a single boron chemical environment. Furthermore, the ²⁹Si NMR of compound 3 showed a singlet at δ -45.00 ppm. Furthermore, the IR spectrum obtained from compound 3 showed strong absorption peaks in the regions: $v(cm^{-1})$ 3023, C-H aromatic; 1349, B-O; 1307, Si-C; and 1071 for Si-O stretching mode [4,19]. Subsequently, compound 3 was treated with a 1,2-bis(pyridyl) ethane ligand to give compound 5. The ¹¹B{¹H} NMR and ²⁹Si{¹H} NMR spectra of compound 5 showed singlets at δ 19.86 and -45.60 ppm, respectively. Data obtained through single crystal X-ray diffraction studies reveal that compound 5 comprises the eight-membered ring structure, (i.e. compound 3), and linker L₁ (*i.e.* 1,2-di(pyridin-4-yl)ethane) as shown in Figure 1. Compound 5 crystallized in the monoclinic crystal system with a centrosymmetric space group of $P2_1/n$, as shown in Table 1, while the bond lengths and angles are shown in Table 2.

As shown in Figure 1, the two B atoms are tetracoordinate. Each boron atom is bonded to two O atoms, one C atom from a phenyl ring, and one N via a coordination (dative bond) to the 1,2-di(pyridin-4-yl)ethane (L₁) to give a 1-D polymeric structure compound 5. The B-O-Si angles of compound 5 range from 133.24(12) to 143.93(13)° with an average value of 139.69(13)°, which are comparable to those of compound [4], and show distortion at the O atoms in the ring as revealed in the ellipsoid plot Figure 2, compared to compound 3.

The four B-O distances in compound 5 range from 1.321(2) to 1.442(3) Å with a mean value of 1.436 Å. These B-O bond distances are longer than the B-O length for a tricoordinated B in Si₂B₂O₄ rings, which range from (1.36-1.39 Å) [11,19,20] but similar to those of the compound reported in the literature [4] discussed earlier. The longer bond length observed at the tetrahedrally bonded B site compared to the tricoordinated B may be linked to a reduction in the B-O π -bonding component on changing from trigonal to tetrahedral coordination geometry at the B atom. Furthermore, the four lengths of Si-O bonds in compound 5 range from 1.604(14) to 1.618(13) Å, which are similar to those found in compound in the literature [4,21-23].

Table 2. Bond lengths and bond angles of [Ph₆B₂Si₂O₄]·L₁ (5).

Table 2. Bond le		angles of [PII6b2		Atom	A 4		Longth (Å)
Atom	Atom		Length (Å)	Atom	Atom		Length (Å)
B1	02		1.442(3)	C24	C25		1.380(3)
B1	08		1.431(2)	C25	C26		1.382(4)
B1	N9		1.671(3)	C26	C27		1.366(4)
B1	C23		1.608(3)	C27	C28		1.384(3)
02	Si3		1.6057(14)	C29	C30		1.397(3)
Si3	04		1.6085(13)	C29	C34		1.394(3)
Si3	C29		1.871(2)	C30	C31		1.390(3)
Si3	C35		1.866(2)	C31	C32		1.364(4)
04	B5		1.437(3)	C32	C33		1.376(4)
B5	06		1.432(2)	C33	C34		1.382(3)
B5	N201		1.702(3)	C35	C36		1.397(3)
	C41			C35	C40		
B5			1.603(3)				1.392(3)
06	Si7		1.6035(14)	C36	C37		1.381(3)
Si7	08		1.6047(14)	C37	C38		1.367(4)
Si7	C47		1.868(2)	C38	C39		1.388(4)
Si7	C53		1.8689(19)	C39	C40		1.384(3)
N9	C10		1.337(3)	C41	C42		1.388(3)
N9	C14		1.335(2)	C41	C46		1.389(3)
C10	C11		1.374(3)	C42	C43		1.388(3)
C11	C12		1.384(3)	C43	C44		1.380(3)
C12	C13		1.381(3)	C44	C45		1.375(3)
C12	C15		1.508(3)	C45	C46		1.388(3)
C12 C13	C14		1.368(3)	C43	C48		
							1.389(3)
C15	C16		1.508(3)	C47	C52		1.391(3)
C16	C17		1.505(3)	C48	C49		1.387(3)
C17	C18		1.378(3)	C49	C50		1.368(4)
C17	C22		1.385(3)	C50	C51		1.376(4)
C18	C19		1.374(3)	C51	C52		1.387(3)
C19	N20		1.339(3)	C53	C54		1.392(3)
N20	B5 ²		1.702(3)	C53	C58		1.393(3)
N20	C21		1.332(3)	C54	C55		1.386(3)
C21	C22		1.379(3)	C55	C56		1.376(3)
C23	C24		1.388(3)	C56	C57		1.372(3)
C23	C28		1.392(3)	C57	C58		1.388(3)
Atom	Atom	Atom	Angle (°)	Atom	Atom	Atom	Angle (°)
		Atom				Atom	0
02	B1	N9	103.26(15)	C19	N20	B5 ²	121.11(16)
02	B1	C23	116.02(17)	C21	N20	B5 ²	120.79(16)
08	B1	02	115.78(17)	C21	N20	C19	118.08(17)
08	B1	N9	105.17(15)	N20	C21	C22	122.3(2)
08	B1	C23	110.21(16)	C21	C22	C17	120.2(2)
C23	B1	N9	104.89(15)	C24	C23	B1	119.84(19)
B1	02	Si3	141.00(12)	C24	C23	C28	116.3(2)
02	Si3	04	114.88(7)	C28	C23	B1	123.85(19)
02	Si3	C29	109.82(8)	C25	C24	C23	122.4(2)
02	Si3	C35	108.10(9)	C24	C25	C26	119.6(3)
02	Si3	C29	105.63(8)	C27	C26	C25	119.5(2)
04	Si3	C35	110.74(8)	C26	C27	C28	120.3(2)
C35	Si3	C29	107.43(9)	C27	C28	C23	121.8(2)
B5	04	Si3	133.24(12)	C30	C29	Si3	120.77(17)
04	B5	N201	101.82(15)				
04	B5	C41		C34	C29	Si3	122.33(16)
06	B5		114.24(17)	C34	C29	C30	116.9(2)
06		04	114.24(17) 115.49(16)	C34 C31	C29 C30		
06	B5	04 N201		C34	C29	C30	116.9(2)
	B5	N201	115.49(16) 107.20(15)	C34 C31 C32	C29 C30 C31	C30 C29 C30	116.9(2) 121.5(2) 119.9(2)
C41			115.49(16)	C34 C31 C32 C31	C29 C30 C31 C32	C30 C29 C30 C33	116.9(2) 121.5(2) 119.9(2) 120.2(2)
	B5 B5 B5	N201 C41 N201	115.49(16) 107.20(15) 111.22(17) 105.67(14)	C34 C31 C32 C31 C32 C31	C29 C30 C31 C32 C33	C30 C29 C30 C33 C34	116.9(2) 121.5(2) 119.9(2) 120.2(2) 120.1(2)
B5	B5 B5 B5 O6	N20 ¹ C41 N20 ¹ Si7	115.49(16) 107.20(15) 111.22(17) 105.67(14) 143.93(13)	C34 C31 C32 C31 C32 C33	C29 C30 C31 C32 C33 C34	C30 C29 C30 C33 C34 C29	116.9(2) 121.5(2) 119.9(2) 120.2(2) 120.1(2) 121.4(2)
B5 06	B5 B5 B5 O6 Si7	N20 ¹ C41 N20 ¹ Si7 O8	115.49(16) 107.20(15) 111.22(17) 105.67(14) 143.93(13) 113.07(7)	C34 C31 C32 C31 C32 C33 C33 C36	C29 C30 C31 C32 C33 C34 C35	C30 C29 C30 C33 C34 C29 Si3	116.9(2) 121.5(2) 119.9(2) 120.2(2) 120.1(2) 121.4(2) 122.31(17)
B5 06 06	B5 B5 B5 O6 Si7 Si7	N20 ¹ C41 N20 ¹ Si7 O8 C47	115.49(16) 107.20(15) 111.22(17) 105.67(14) 143.93(13) 113.07(7) 109.47(8)	C34 C31 C32 C31 C32 C33 C33 C36 C40	C29 C30 C31 C32 C33 C34 C35 C35 C35	C30 C29 C30 C33 C34 C29 Si3 Si3	116.9(2) 121.5(2) 119.9(2) 120.2(2) 120.1(2) 121.4(2) 122.31(17) 120.53(16)
B5 06 06 06	85 85 85 06 Si7 Si7 Si7	N201 C41 N201 Si7 O8 C47 C53	115.49(16) 107.20(15) 111.22(17) 105.67(14) 143.93(13) 113.07(7) 109.47(8) 106.46(8)	C34 C31 C32 C31 C32 C33 C33 C36 C40 C40 C40	C29 C30 C31 C32 C33 C34 C35 C35 C35 C35	C30 C29 C30 C33 C34 C29 Si3 Si3 Si3 C36	116.9(2) 121.5(2) 119.9(2) 120.2(2) 120.1(2) 121.4(2) 122.31(17) 120.53(16) 117.1(2)
B5 06 06 06 08	B5 B5 O6 Si7 Si7 Si7 Si7 Si7	N201 C41 N201 Si7 O8 C47 C53 C47	115.49(16) 107.20(15) 111.22(17) 105.67(14) 143.93(13) 113.07(7) 109.47(8) 106.46(8) 104.60(8)	C34 C31 C32 C31 C32 C33 C36 C40 C40 C37	C29 C30 C31 C32 C33 C34 C35 C35 C35 C35 C36	C30 C29 C30 C33 C34 C29 Si3 Si3 C36 C35	116.9(2) 121.5(2) 119.9(2) 120.2(2) 120.1(2) 121.4(2) 122.31(17) 120.53(16) 117.1(2) 121.2(2)
B5 06 06 06 08 08	B5 B5 B5 Si7 Si7 Si7 Si7 Si7 Si7	N201 C41 N201 Si7 O8 C47 C53 C47 C53	115.49(16) 107.20(15) 111.22(17) 105.67(14) 143.93(13) 113.07(7) 109.47(8) 106.46(8) 104.60(8) 111.75(8)	C34 C31 C32 C31 C32 C33 C36 C40 C40 C37 C38	C29 C30 C31 C32 C33 C34 C35 C35 C35 C35 C35 C35 C36 C37	C30 C29 C30 C33 C34 C29 Si3 Si3 C36 C35 C35 C36	116.9(2) 121.5(2) 119.9(2) 120.2(2) 120.1(2) 121.4(2) 122.31(17) 120.53(16) 117.1(2) 121.2(2) 120.4(2)
B5 06 06 06 08 08 C47	B5 B5 O6 Si7 Si7 Si7 Si7 Si7 Si7 Si7	N201 C41 N201 Si7 O8 C47 C53 C47 C53 C53 C53	115.49(16) 107.20(15) 111.22(17) 105.67(14) 143.93(13) 113.07(7) 109.47(8) 106.46(8) 104.60(8) 111.75(8) 111.58(9)	C34 C31 C32 C31 C32 C33 C36 C40 C40 C40 C37 C38 C38 C37	C29 C30 C31 C32 C33 C34 C35 C35 C35 C35 C36 C37 C38	C30 C29 C30 C33 C34 C29 Si3 Si3 C36 C35 C36 C35 C36 C39	116.9(2) 121.5(2) 119.9(2) 120.2(2) 120.1(2) 121.4(2) 122.31(17) 120.53(16) 117.1(2) 121.2(2) 120.4(2) 120.1(2)
B5 06 06 06 08 08 08 C47 B1	B5 B5 B5 S17 S17 S17 S17 S17 S17 S17 S17 S17 S17	N201 C41 N201 Si7 08 C47 C53 C47 C53 C53 C53 Si7	115.49(16) 107.20(15) 111.22(17) 105.67(14) 143.93(13) 113.07(7) 109.47(8) 106.46(8) 104.60(8) 111.75(8) 111.58(9) 140.58(13)	C34 C31 C32 C31 C32 C33 C36 C40 C40 C40 C37 C38 C37 C40	C29 C30 C31 C32 C33 C34 C35 C35 C35 C35 C35 C35 C35 C35 C35 C35	C30 C29 C30 C33 C34 C29 Si3 Si3 C36 C36 C35 C36 C39 C38	116.9(2) 121.5(2) 119.9(2) 120.2(2) 120.1(2) 121.4(2) 122.31(17) 120.53(16) 117.1(2) 121.2(2) 120.4(2) 120.4(2) 119.1(2)
B5 06 06 08 08 08 C47 B1 C10	B5 B5 B5 Si7 Si7 Si7 Si7 Si7 Si7 Si7 Si7 Si8 N9	N201 C41 N201 Si7 08 C47 C53 C47 C53 C47 C53 C53 Si7 B1	$\begin{array}{c} 115.49(16) \\ 107.20(15) \\ 111.22(17) \\ 105.67(14) \\ 143.93(13) \\ 113.07(7) \\ 109.47(8) \\ 106.46(8) \\ 104.60(8) \\ 111.75(8) \\ 111.58(9) \\ 140.58(13) \\ 121.11(16) \end{array}$	C34 C31 C32 C31 C32 C33 C36 C40 C40 C40 C38 C37 C38 C37 C40 C39	C29 C30 C31 C33 C33 C34 C35 C35 C35 C35 C36 C37 C38 C39 C40	C30 C29 C30 C33 C34 C29 Si3 Si3 C36 C35 C36 C35 C36 C39 C38 C38 C35	116.9(2) 121.5(2) 119.9(2) 120.2(2) 120.1(2) 121.4(2) 122.31(17) 120.53(16) 117.1(2) 121.2(2) 120.4(2) 120.1(2)
B5 06 06 06 08 08 08 C47 B1	B5 B5 S5 Si7 Si7 Si7 Si7 Si7 Si7 Si7 Si7 O8 N9	N201 C41 N201 Si7 O8 C47 C53 C47 C53 C47 C53 Si7 B1 B1 B1	115.49(16) 107.20(15) 111.22(17) 105.67(14) 143.93(13) 113.07(7) 109.47(8) 106.46(8) 104.60(8) 111.75(8) 111.58(9) 140.58(13)	C34 C31 C32 C31 C32 C33 C36 C40 C40 C40 C37 C38 C37 C40	C29 C30 C31 C32 C33 C34 C35 C35 C35 C35 C36 C37 C38 C39 C40 C41	C30 C29 C30 C33 C34 C29 Si3 Si3 C36 C35 C36 C35 C36 C39 C38 C38 C35 B5	116.9(2) 121.5(2) 119.9(2) 120.2(2) 120.1(2) 121.4(2) 122.31(17) 120.53(16) 117.1(2) 121.2(2) 120.4(2) 120.4(2) 119.1(2)
B5 06 06 08 08 08 C47 B1 C10	B5 B5 B5 Si7 Si7 Si7 Si7 Si7 Si7 Si7 Si7 Si8 N9	N201 C41 N201 Si7 08 C47 C53 C47 C53 C47 C53 C53 Si7 B1	$\begin{array}{c} 115.49(16) \\ 107.20(15) \\ 111.22(17) \\ 105.67(14) \\ 143.93(13) \\ 113.07(7) \\ 109.47(8) \\ 106.46(8) \\ 104.60(8) \\ 111.75(8) \\ 111.58(9) \\ 140.58(13) \\ 121.11(16) \end{array}$	C34 C31 C32 C31 C32 C33 C36 C40 C40 C40 C38 C37 C38 C37 C40 C39	C29 C30 C31 C33 C33 C34 C35 C35 C35 C35 C36 C37 C38 C39 C40	C30 C29 C30 C33 C34 C29 Si3 Si3 C36 C35 C36 C35 C36 C39 C38 C38 C35	116.9(2) 121.5(2) 119.9(2) 120.2(2) 120.1(2) 121.4(2) 122.31(17) 120.53(16) 117.1(2) 121.2(2) 120.4(2) 120.4(2) 120.1(2) 119.1(2) 122.0(2)
B5 06 06 08 08 C47 B1 C10 C14 C14	B5 B5 B5 Si7 Si7 Si7 Si7 Si7 Si7 Si7 Si7 O8 N9 N9	N201 C41 N201 Si7 O8 C47 C53 C47 C53 C47 C53 C53 Si7 B1 B1 B1 C10	$115.49(16) \\107.20(15) \\111.22(17) \\105.67(14) \\143.93(13) \\113.07(7) \\109.47(8) \\106.46(8) \\104.60(8) \\111.75(8) \\111.58(9) \\140.58(13) \\121.11(16) \\120.53(16) \\118.07(17) \\118.07(17) \\110.0000000000000000000000000000000000$	C34 C31 C32 C31 C32 C33 C36 C40 C40 C40 C37 C38 C37 C38 C37 C40 C39 C42 C42	C29 C30 C31 C32 C33 C34 C35 C35 C35 C35 C35 C36 C37 C38 C39 C40 C41 C41	C30 C29 C30 C33 C34 C29 Si3 Si3 C36 C35 C36 C35 C36 C39 C38 C38 C35 B5 C46	116.9(2) 121.5(2) 119.9(2) 120.2(2) 120.1(2) 121.4(2) 122.31(17) 120.53(16) 117.1(2) 121.2(2) 120.4(2) 120.1(2) 119.1(2) 122.0(2) 121.58(19) 116.91(19)
B5 06 06 08 08 C47 B1 C10 C14 C14 C14 N9	B5 B5 S5 S17 S17 S17 S17 S17 S17 S17 S17 S17 S17	N201 C41 N201 Si7 O8 C47 C53 C47 C53 C53 C53 Si7 B1 B1 C10 C11	115.49(16) $107.20(15)$ $111.22(17)$ $105.67(14)$ $143.93(13)$ $113.07(7)$ $109.47(8)$ $106.46(8)$ $104.60(8)$ $111.75(8)$ $111.58(9)$ $140.58(13)$ $121.11(16)$ $120.53(16)$ $118.07(17)$ $122.2(2)$	C34 C31 C32 C31 C32 C33 C36 C40 C40 C40 C37 C38 C37 C40 C39 C42 C42 C42 C42 C46	C29 C30 C31 C32 C33 C34 C35 C35 C35 C35 C36 C37 C38 C39 C40 C41 C41 C41	C30 C29 C30 C33 C34 C29 Si3 Si3 C36 C35 C36 C35 C36 C39 C38 C35 B5 C46 B5	116.9(2) $121.5(2)$ $120.2(2)$ $120.1(2)$ $121.4(2)$ $122.31(17)$ $120.53(16)$ $117.1(2)$ $121.2(2)$ $120.4(2)$ $120.1(2)$ $119.1(2)$ $122.0(2)$ $121.58(19)$ $116.91(19)$ $121.50(18)$
B5 06 06 08 08 C47 B1 C10 C14 C14 N9 C10	B5 B5 B5 S17 S17 S17 S17 S17 S17 S17 S17 S17 S17	N201 C41 N201 Si7 C53 C47 C53 C47 C53 C53 C53 C53 Si7 B1 B1 C10 C11 C12	115.49(16) $107.20(15)$ $111.22(17)$ $105.67(14)$ $143.93(13)$ $113.07(7)$ $109.47(8)$ $106.46(8)$ $104.60(8)$ $111.75(8)$ $111.58(9)$ $140.58(13)$ $121.11(16)$ $120.53(16)$ $118.07(17)$ $122.2(2)$ $120.1(2)$	C34 C31 C32 C31 C32 C33 C36 C40 C40 C40 C37 C38 C37 C38 C37 C40 C39 C42 C42 C42 C42 C46 C43	C29 C30 C31 C32 C33 C34 C35 C35 C35 C35 C36 C37 C38 C39 C40 C41 C41 C41 C41 C42	C30 C29 C30 C33 C34 C29 Si3 Si3 C36 C35 C36 C35 C36 C39 C38 C35 B5 C46 B5 C41	116.9(2) $121.5(2)$ $120.2(2)$ $120.1(2)$ $121.4(2)$ $122.31(17)$ $120.53(16)$ $117.1(2)$ $121.2(2)$ $120.4(2)$ $120.1(2)$ $119.1(2)$ $122.0(2)$ $121.58(19)$ $116.91(19)$ $122.50(18)$ $122.0(2)$
B5 O6 O6 O8 O8 C47 B1 C10 C14 N9 C10 C11	B5 B5 B5 S17 S17 S17 S17 S17 S17 S17 S17 S17 O8 N9 N9 N9 S10 C10 C11 C12	N201 C41 N201 Si7 08 C47 C53 C47 C53 C53 C53 Si7 B1 B1 C10 C11 C12 C15	115.49(16) $107.20(15)$ $111.22(17)$ $105.67(14)$ $143.93(13)$ $113.07(7)$ $109.47(8)$ $106.46(8)$ $104.60(8)$ $111.75(8)$ $111.58(9)$ $140.58(13)$ $121.11(16)$ $120.53(16)$ $118.07(17)$ $122.2(2)$ $120.1(2)$ $122.2(2)$	C34 C31 C32 C31 C32 C33 C36 C40 C40 C40 C37 C38 C37 C38 C37 C40 C39 C42 C42 C42 C46 C43 C44	C29 C30 C31 C32 C33 C34 C35 C35 C35 C35 C36 C37 C38 C39 C40 C41 C41 C41 C41 C42 C43	C30 C29 C30 C33 C34 C29 Si3 Si3 C36 C35 C36 C35 C36 C35 C36 C35 C36 C35 C36 C35 C36 C35 C36 C35 C36 C35 C36 C35 C36 C35 C36 C35 C36 C35 C36 C35 C36 C36 C35 C36 C36 C35 C36 C36 C35 C36 C36 C35 C36 C36 C36 C36 C36 C36 C36 C36 C36 C36	116.9(2) $121.5(2)$ $129.9(2)$ $120.2(2)$ $120.1(2)$ $121.4(2)$ $122.31(17)$ $120.53(16)$ $117.1(2)$ $121.2(2)$ $120.4(2)$ $120.1(2)$ $119.1(2)$ $122.0(2)$ $121.58(19)$ $116.91(19)$ $122.0(2)$ $121.50(18)$ $122.0(2)$ $119.7(2)$
B5 O6 O6 O8 O8 C47 B1 C10 C14 C14 C14 N9 C10 C11 C13	B5 B5 B5 Si7 Si7 Si7 Si7 Si7 Si7 Si7 O8 N9 N9 N9 N9 C10 C11 C12 C12	N201 C41 N201 Si7 O8 C47 C53 C47 C53 C47 C53 C53 Si7 B1 B1 C10 C11 C12 C15 C11	$\begin{array}{c} 115.49(16)\\ 107.20(15)\\ 111.22(17)\\ 105.67(14)\\ 143.93(13)\\ 113.07(7)\\ 109.47(8)\\ 106.46(8)\\ 104.60(8)\\ 111.75(8)\\ 111.58(9)\\ 140.58(13)\\ 121.11(16)\\ 120.53(16)\\ 118.07(17)\\ 122.2(2)\\ 120.1(2)\\ 122.2(2)\\ 116.86(19)\\ \end{array}$	C34 C31 C32 C31 C32 C33 C36 C40 C40 C40 C37 C38 C37 C38 C37 C40 C39 C42 C42 C42 C42 C44 C45	C29 C30 C31 C32 C33 C34 C35 C35 C35 C36 C37 C38 C39 C40 C41 C41 C41 C41 C41 C41 C43 C43 C44	C30 C29 C30 C33 C34 C29 Si3 Si3 C36 C35 C36 C35 C36 C39 C38 C35 B5 C46 B5 C46 B5 C44 C42 C43	116.9(2) 121.5(2) 119.9(2) 120.2(2) 120.1(2) 121.4(2) 122.31(17) 120.53(16) 117.1(2) 121.2(2) 120.4(2) 120.1(2) 129.1(2) 122.0(2) 121.58(19) 116.91(19) 121.50(18) 122.0(2) 119.7(2)
B5 O6 O6 O8 O8 C47 B1 C10 C14 C14 C14 N9 C10 C11 C13 C13 C13	B5 B5 B5 S17 S17 S17 S17 S17 S17 S17 S17 S17 S17	N201 C41 N201 Si7 O8 C47 C53 C47 C53 C47 C53 Si7 B1 B1 C10 C11 C12 C15 C11 C15	$\begin{array}{c} 115.49(16)\\ 107.20(15)\\ 111.22(17)\\ 105.67(14)\\ 143.93(13)\\ 113.07(7)\\ 109.47(8)\\ 106.46(8)\\ 104.60(8)\\ 111.75(8)\\ 111.58(9)\\ 140.58(13)\\ 121.11(16)\\ 120.53(16)\\ 118.07(17)\\ 122.2(2)\\ 120.1(2)\\ 122.2(2)\\ 116.86(19)\\ 120.9(2)\\ \end{array}$	C34 C31 C32 C31 C32 C33 C36 C40 C40 C40 C37 C38 C37 C38 C37 C40 C39 C42 C42 C42 C42 C42 C42 C42 C44 C45 C44	C29 C30 C31 C32 C33 C34 C35 C35 C35 C35 C35 C36 C37 C38 C39 C40 C41 C41 C41 C41 C41 C42 C43 C44 C45	C30 C29 C30 C33 C34 C29 Si3 Si3 C36 C35 C36 C35 C36 C39 C38 C35 B5 C46 B5 C46 B5 C41 C42 C43 C46	116.9(2) 121.5(2) 119.9(2) 120.2(2) 120.1(2) 121.4(2) 122.31(17) 120.53(16) 117.1(2) 121.2(2) 120.4(2) 120.4(2) 120.1(2) 119.1(2) 121.58(19) 116.91(19) 121.50(18) 122.0(2) 119.7(2) 119.7(2) 120.(2)
B5 06 06 08 08 C47 B1 C10 C14 N9 C10 C11 C13 C13 C14	B5 B5 B5 C6 Si7 Si7 Si7 Si7 Si7 Si7 Si7 Si7 Si7 O8 N9 N9 N9 C10 C11 C12 C12 C12 C12 C12 C12 C13	N201 C41 N201 Si7 O8 C47 C53 C47 C53 C53 C53 Si7 B1 B1 C10 C11 C12 C15 C11 C15 C12	115.49(16) $107.20(15)$ $111.22(17)$ $105.67(14)$ $143.93(13)$ $113.07(7)$ $109.47(8)$ $106.46(8)$ $104.60(8)$ $111.75(8)$ $111.58(9)$ $140.58(13)$ $121.11(16)$ $120.53(16)$ $118.07(17)$ $122.2(2)$ $120.1(2)$ $122.2(2)$ $116.86(19)$ $120.9(2)$ $120.3(2)$	C34 C31 C32 C31 C32 C33 C36 C40 C40 C40 C37 C38 C37 C40 C37 C42 C42 C42 C42 C42 C42 C44 C45 C44 C45	C29 C30 C31 C32 C33 C34 C35 C35 C35 C35 C36 C37 C38 C39 C40 C41 C41 C41 C41 C41 C41 C41 C42 C43 C44 C45 C46	C30 C29 C30 C33 C34 C29 Si3 Si3 C36 C35 C36 C35 C36 C39 C38 C35 B5 C46 B5 C46 B5 C41 C42 C43 C46 C41	116.9(2) 121.5(2) 119.9(2) 120.2(2) 120.1(2) 121.4(2) 122.31(17) 120.53(16) 117.1(2) 121.2(2) 120.4(2) 120.1(2) 119.1(2) 122.0(2) 121.58(19) 116.91(19) 121.50(18) 122.0(2) 119.7(2) 120.0(2) 121.8(2)
B5 06 06 08 08 C47 B1 C10 C14 C14 N9 C10 C11 C13 C13 C13 C14 N9	B5 B5 B5 S6 S17 S17 S17 S17 S17 S17 S17 S17 S17 S17	N201 C41 N201 Si7 C53 C47 C53 C47 C53 C53 C53 Si7 B1 B1 C10 C11 C12 C15 C11 C15 C11 C15 C12 C13	$\begin{array}{c} 115.49(16)\\ 107.20(15)\\ 111.22(17)\\ 105.67(14)\\ 143.93(13)\\ 113.07(7)\\ 109.47(8)\\ 106.46(8)\\ 104.60(8)\\ 111.75(8)\\ 111.58(9)\\ 140.58(13)\\ 121.11(16)\\ 120.53(16)\\ 118.07(17)\\ 122.2(2)\\ 120.1(2)\\ 122.2(2)\\ 116.86(19)\\ 120.9(2)\\ 120.3(2)\\ 122.4(2)\end{array}$	C34 C31 C32 C31 C32 C33 C36 C40 C40 C40 C37 C38 C37 C40 C37 C42 C42 C42 C42 C42 C44 C43 C44 C45 C48	C29 C30 C31 C32 C33 C34 C35 C35 C35 C36 C37 C38 C39 C40 C41 C41 C41 C41 C41 C41 C41 C42 C43 C44 C45 C46 C47	C30 C29 C30 C33 C34 C29 Si3 Si3 C36 C35 C36 C35 C36 C39 C38 C35 B5 C46 B5 C46 B5 C41 C42 C43 C41 Si7	116.9(2) 121.5(2) 119.9(2) 120.2(2) 120.1(2) 121.4(2) 122.31(17) 120.53(16) 117.1(2) 121.2(2) 120.4(2) 120.1(2) 119.1(2) 122.0(2) 121.58(19) 116.91(19) 121.50(18) 122.0(2) 119.7(2) 119.7(2) 120.0(2) 121.8(2) 122.74(15)
B5 06 06 08 08 C47 B1 C10 C14 C14 N9 C10 C11 C13 C13 C13 C14 N9 C16	B5 B5 B5 Si7 Si7 Si7 Si7 Si7 Si7 Si7 Si7 Si7 Si7	N201 C41 N201 Si7 08 C47 C53 C47 C53 C53 C53 Si7 B1 B1 C10 C11 C12 C15 C11 C15 C12 C13 C12 C13 C12	$\begin{array}{c} 115.49(16)\\ 107.20(15)\\ 111.22(17)\\ 105.67(14)\\ 143.93(13)\\ 113.07(7)\\ 109.47(8)\\ 106.46(8)\\ 104.60(8)\\ 111.75(8)\\ 111.58(9)\\ 140.58(13)\\ 121.11(16)\\ 120.53(16)\\ 118.07(17)\\ 122.2(2)\\ 120.1(2)\\ 122.2(2)\\ 116.86(19)\\ 120.9(2)\\ 120.3(2)\\ 122.4(2)\\ 111.61(19)\\ \end{array}$	C34 C31 C32 C31 C32 C33 C36 C40 C40 C37 C38 C37 C40 C39 C42 C42 C42 C42 C42 C42 C42 C44 C45 C44 C45 C48 C48	C29 C30 C31 C32 C33 C34 C35 C35 C35 C35 C36 C37 C38 C39 C40 C41 C41 C41 C41 C41 C42 C43 C44 C43 C44 C45 C47 C47	C30 C29 C30 C33 C34 C29 Si3 Si3 C36 C35 C36 C35 C36 C35 C36 C35 C36 C35 C36 C35 C36 C35 C36 C35 C36 C35 C36 C35 C36 C35 C36 C35 C36 C35 C36 C36 C35 C35 C36 C35 C36 C35 C36 C35 C36 C35 C36 C35 C35 C36 C35 C35 C36 C35 C35 C36 C35 C35 C36 C35 C35 C36 C35 C35 C35 C35 C36 C35 C35 C35 C35 C35 C35 C35 C35 C35 C35	116.9(2) $121.5(2)$ $129.9(2)$ $120.2(2)$ $120.1(2)$ $121.4(2)$ $122.31(17)$ $120.53(16)$ $117.1(2)$ $121.2(2)$ $120.4(2)$ $120.1(2)$ $119.1(2)$ $122.0(2)$ $121.58(19)$ $116.91(19)$ $122.0(2)$ $119.7(2)$ $119.7(2)$ $120.0(2)$ $121.8(2)$ $122.74(15)$ $116.9(19)$
B5 O6 O6 O8 O8 C47 B1 C10 C14 C14 C14 C14 N9 C10 C11 C13 C13 C13 C13 C14 N9 C16 C17	B5 B5 B5 Si7 Si7 Si7 Si7 Si7 Si7 Si7 O8 N9 N9 N9 N9 C10 C11 C12 C12 C12 C12 C12 C12 C12 C12 C12	N201 C41 N201 Si7 08 C47 C53 C47 C53 C53 C53 Si7 B1 B1 C10 C11 C12 C15 C11 C15 C11 C15 C12 C13 C12 C13 C12 C15	$\begin{array}{c} 115.49(16)\\ 107.20(15)\\ 111.22(17)\\ 105.67(14)\\ 143.93(13)\\ 113.07(7)\\ 109.47(8)\\ 106.46(8)\\ 104.60(8)\\ 111.75(8)\\ 111.58(9)\\ 140.58(13)\\ 121.11(16)\\ 120.53(16)\\ 118.07(17)\\ 122.2(2)\\ 120.1(2)\\ 122.2(2)\\ 120.1(2)\\ 122.2(2)\\ 116.86(19)\\ 120.9(2)\\ 120.3(2)\\ 122.4(2)\\ 111.61(19)\\ 112.06(19)\\ \end{array}$	C34 C31 C32 C31 C32 C33 C36 C40 C40 C40 C37 C38 C37 C38 C37 C40 C39 C42 C42 C42 C42 C42 C44 C45 C44 C45 C44 C45 C48 C48 C52	C29 C30 C31 C32 C33 C34 C35 C35 C35 C35 C36 C37 C38 C39 C40 C41 C41 C41 C41 C41 C41 C41 C41 C43 C44 C43 C44 C45 C44 C45 C47 C47 C47 C47	C30 C29 C30 C33 C34 C29 Si3 Si3 C36 C35 C36 C35 C36 C39 C38 C35 B5 C46 B5 C41 C42 C43 C42 C43 C46 C41 Si7 C52 Si7	116.9(2) $121.5(2)$ $120.2(2)$ $120.2(2)$ $120.1(2)$ $122.31(17)$ $120.53(16)$ $117.1(2)$ $121.2(2)$ $120.4(2)$ $120.1(2)$ $120.1(2)$ $121.50(18)$ $122.0(2)$ $119.7(2)$ $120.0(2)$ $121.8(2)$ $122.74(15)$ $116.96(19)$ $120.20(16)$
B5 06 06 08 08 C47 B1 C10 C14 C14 N9 C10 C11 C13 C13 C13 C14 N9 C16	B5 B5 B5 Si7 Si7 Si7 Si7 Si7 Si7 Si7 Si7 Si7 Si7	N201 C41 N201 Si7 08 C47 C53 C47 C53 C53 C53 Si7 B1 B1 C10 C11 C12 C15 C11 C15 C12 C13 C12 C13 C12	$\begin{array}{c} 115.49(16)\\ 107.20(15)\\ 111.22(17)\\ 105.67(14)\\ 143.93(13)\\ 113.07(7)\\ 109.47(8)\\ 106.46(8)\\ 104.60(8)\\ 111.75(8)\\ 111.58(9)\\ 140.58(13)\\ 121.11(16)\\ 120.53(16)\\ 118.07(17)\\ 122.2(2)\\ 120.1(2)\\ 122.2(2)\\ 116.86(19)\\ 120.9(2)\\ 120.3(2)\\ 122.4(2)\\ 111.61(19)\\ \end{array}$	C34 C31 C32 C31 C32 C33 C36 C40 C40 C37 C38 C37 C40 C39 C42 C42 C42 C42 C42 C42 C42 C44 C45 C44 C45 C48 C48	C29 C30 C31 C32 C33 C34 C35 C35 C35 C35 C36 C37 C38 C39 C40 C41 C41 C41 C41 C41 C42 C43 C44 C43 C44 C45 C47 C47	C30 C29 C30 C33 C34 C29 Si3 Si3 C36 C35 C36 C35 C36 C35 C36 C35 C36 C35 C36 C35 C36 C35 C36 C35 C36 C35 C36 C35 C36 C35 C36 C35 C36 C35 C36 C36 C35 C35 C36 C35 C36 C35 C36 C35 C36 C35 C36 C35 C35 C36 C35 C35 C36 C35 C35 C36 C35 C35 C36 C35 C35 C36 C35 C35 C35 C35 C36 C35 C35 C35 C35 C35 C35 C35 C35 C35 C35	116.9(2) $121.5(2)$ $129.9(2)$ $120.2(2)$ $120.1(2)$ $121.4(2)$ $122.31(17)$ $120.53(16)$ $117.1(2)$ $121.2(2)$ $120.4(2)$ $120.1(2)$ $119.1(2)$ $122.0(2)$ $121.58(19)$ $116.91(19)$ $122.0(2)$ $119.7(2)$ $119.7(2)$ $120.0(2)$ $121.8(2)$ $122.74(15)$ $116.9(19)$
B5 O6 O6 O8 O8 C47 B1 C10 C14 C14 C14 C14 N9 C10 C11 C13 C13 C13 C13 C14 N9 C16 C17	B5 B5 B5 Si7 Si7 Si7 Si7 Si7 Si7 Si7 O8 N9 N9 N9 N9 C10 C11 C12 C12 C12 C12 C12 C12 C12 C12 C12	N201 C41 N201 Si7 08 C47 C53 C47 C53 C53 C53 Si7 B1 B1 C10 C11 C12 C15 C11 C15 C11 C15 C12 C13 C12 C13 C12 C15	$\begin{array}{c} 115.49(16)\\ 107.20(15)\\ 111.22(17)\\ 105.67(14)\\ 143.93(13)\\ 113.07(7)\\ 109.47(8)\\ 106.46(8)\\ 104.60(8)\\ 111.75(8)\\ 111.58(9)\\ 140.58(13)\\ 121.11(16)\\ 120.53(16)\\ 118.07(17)\\ 122.2(2)\\ 120.1(2)\\ 122.2(2)\\ 120.1(2)\\ 122.2(2)\\ 116.86(19)\\ 120.9(2)\\ 120.3(2)\\ 122.4(2)\\ 111.61(19)\\ 112.06(19)\\ \end{array}$	C34 C31 C32 C31 C32 C33 C36 C40 C40 C40 C37 C38 C37 C38 C37 C40 C39 C42 C42 C42 C42 C42 C44 C45 C44 C45 C44 C45 C48 C48 C52	C29 C30 C31 C32 C33 C34 C35 C35 C35 C35 C36 C37 C38 C39 C40 C41 C41 C41 C41 C41 C41 C41 C41 C43 C44 C43 C44 C45 C44 C45 C47 C47 C47 C47	C30 C29 C30 C33 C34 C29 Si3 Si3 C36 C35 C36 C35 C36 C39 C38 C35 B5 C46 B5 C41 C42 C43 C42 C43 C46 C41 Si7 C52 Si7	116.9(2) $121.5(2)$ $120.2(2)$ $120.2(2)$ $120.1(2)$ $122.31(17)$ $120.53(16)$ $117.1(2)$ $121.2(2)$ $120.4(2)$ $120.1(2)$ $120.1(2)$ $121.50(18)$ $122.0(2)$ $119.7(2)$ $120.0(2)$ $121.8(2)$ $122.74(15)$ $116.96(19)$ $120.20(16)$
B5 06 06 08 08 C47 B1 C10 C14 N9 C10 C11 C13 C13 C13 C13 C14 N9 C16 C17 C18 C18 C18	B5 B5 B5 O6 Si7 Si7 Si7 Si7 Si7 Si7 Si7 Si7 O8 N9 N9 N9 C10 C11 C12 C12 C12 C12 C12 C12 C12 C12 C12	N201 C41 N201 Si7 O8 C47 C53 C47 C53 C53 Si7 B1 B1 C10 C11 C12 C15 C11 C15 C12 C12 C13 C12 C15 C12 C15 C16 C22	$\begin{array}{c} 115.49(16)\\ 107.20(15)\\ 111.22(17)\\ 105.67(14)\\ 143.93(13)\\ 113.07(7)\\ 109.47(8)\\ 106.46(8)\\ 104.60(8)\\ 111.75(8)\\ 111.58(9)\\ 140.58(13)\\ 121.11(16)\\ 120.53(16)\\ 118.07(17)\\ 122.2(2)\\ 120.1(2)\\ 122.2(2)\\ 116.86(19)\\ 120.9(2)\\ 120.3(2)\\ 122.4(2)\\ 111.61(19)\\ 112.06(19)\\ 121.3(2)\\ 116.75(19)\\ \end{array}$	C34 C31 C32 C31 C32 C33 C36 C40 C40 C40 C37 C38 C37 C40 C39 C42 C42 C42 C42 C42 C42 C44 C45 C44 C45 C44 C45 C44 C45 C48 C48 C52 C49 C50	C29 C30 C31 C32 C33 C34 C35 C35 C35 C35 C36 C37 C38 C39 C40 C41 C41 C41 C41 C41 C41 C41 C41 C41 C42 C43 C44 C45 C46 C47 C47 C48 C49	C30 C29 C30 C33 C34 C29 Si3 Si3 C36 C35 C36 C39 C38 C36 C39 C38 C35 B5 C46 B5 C46 B5 C41 C42 C43 C44 C41 Si7 C52 Si7 C47 C48	116.9(2) $121.5(2)$ $120.2(2)$ $120.1(2)$ $121.4(2)$ $122.31(17)$ $120.53(16)$ $117.1(2)$ $121.2(2)$ $120.4(2)$ $120.4(2)$ $120.1(2)$ $119.1(2)$ $122.0(2)$ $121.58(19)$ $116.91(19)$ $121.50(18)$ $122.0(2)$ $119.7(2)$ $119.7(2)$ $120.0(2)$ $121.8(2)$ $122.74(15)$ $116.96(19)$ $120.20(16)$ $121.9(2)$ $119.8(2)$
B5 06 06 08 08 C47 B1 C10 C14 N9 C10 C14 N9 C10 C11 C13 C13 C13 C13 C14 N9 C16 C17 C18 C22	B5 B5 B5 S7 Si7 Si7 Si7 Si7 Si7 Si7 Si7 Si7 Si7	N201 C41 N201 Si7 C53 C47 C53 C47 C53 C53 C53 C53 Si7 B1 B1 C10 C11 C12 C15 C11 C15 C12 C15 C12 C13 C12 C13 C12 C13 C12 C13 C12 C16 C22 C16	$\begin{array}{c} 115.49(16)\\ 107.20(15)\\ 111.22(17)\\ 105.67(14)\\ 143.93(13)\\ 113.07(7)\\ 109.47(8)\\ 106.46(8)\\ 104.60(8)\\ 111.75(8)\\ 111.58(9)\\ 140.58(13)\\ 121.11(16)\\ 120.53(16)\\ 118.07(17)\\ 122.2(2)\\ 120.1(2)\\ 122.2(2)\\ 120.1(2)\\ 122.2(2)\\ 116.86(19)\\ 120.9(2)\\ 120.3(2)\\ 122.4(2)\\ 111.61(19)\\ 112.06(19)\\ 121.3(2)\\ 116.75(19)\\ 121.9(2)\\ \end{array}$	C34 C31 C32 C31 C32 C33 C36 C40 C40 C40 C37 C38 C37 C40 C37 C42 C42 C42 C42 C42 C42 C44 C43 C44 C45 C44 C45 C48 C48 C48 C49 C50 C50 C49	C29 C30 C31 C32 C33 C34 C35 C35 C35 C36 C37 C38 C39 C40 C41 C41 C41 C41 C41 C41 C41 C41 C42 C43 C44 C45 C46 C47 C47 C47 C47 C47 C48 C49 C50	C30 C29 C30 C33 C34 C29 Si3 Si3 C36 C35 C36 C39 C38 C36 C39 C38 C35 B5 C46 B5 C41 C42 C43 C46 C41 Si7 C52 Si7 C52 Si7 C47 C48 C51	116.9(2) $121.5(2)$ $129.9(2)$ $120.2(2)$ $120.1(2)$ $121.4(2)$ $122.31(17)$ $120.53(16)$ $117.1(2)$ $121.2(2)$ $120.4(2)$ $120.1(2)$ $129.1(2)$ $122.0(2)$ $121.58(19)$ $116.91(19)$ $121.50(18)$ $122.0(2)$ $119.7(2)$ $119.7(2)$ $119.7(2)$ $121.8(2)$ $122.74(15)$ $116.96(19)$ $120.20(16)$ $121.9(2)$ $119.8(2)$ $119.9(2)$
B5 06 06 08 08 08 C47 B1 C10 C14 C14 C14 C14 N9 C10 C11 C13 C13 C13 C13 C14 N9 C10 C11 C12 C11 C13 C13 C13 C14 N9 C16 C17 C18 C16 C17 C18 C12 C12 C19	B5 B5 B5 S7 Si7 Si7 Si7 Si7 Si7 Si7 Si7 Si7 Si7	N201 C41 N201 Si7 O8 C47 C53 C47 C53 C47 C53 C53 Si7 B1 B1 C10 C11 C12 C15 C11 C15 C12 C15 C12 C13 C12 C15 C12 C13 C12 C15 C12 C12 C13 C12 C12 C13 C12 C12 C13 C12 C12 C13 C12 C12 C13 C12 C12 C13 C12 C12 C13 C12 C13 C12 C13 C13 C11 C11 C11 C11 C11 C11 C11 C11	$\begin{array}{c} 115.49(16)\\ 107.20(15)\\ 111.22(17)\\ 105.67(14)\\ 143.93(13)\\ 113.07(7)\\ 109.47(8)\\ 106.46(8)\\ 104.60(8)\\ 111.75(8)\\ 111.58(9)\\ 140.58(13)\\ 121.11(16)\\ 120.53(16)\\ 118.07(17)\\ 122.2(2)\\ 120.1(2)\\ 122.2(2)\\ 116.86(19)\\ 120.9(2)\\ 122.4(2)\\ 111.61(19)\\ 112.06(19)\\ 121.3(2)\\ 126.7(19)\\ 121.9(2)\\ 120.5(2)\\ \end{array}$	C34 C31 C32 C31 C32 C33 C36 C40 C40 C40 C37 C38 C37 C40 C39 C42 C42 C42 C42 C42 C42 C42 C43 C44 C45 C44 C45 C44 C45 C48 C48 C48 C48 C48 C49 C50 C50 C50	C29 C30 C31 C32 C33 C34 C35 C35 C35 C35 C36 C37 C38 C39 C40 C41 C41 C41 C41 C41 C41 C41 C42 C43 C44 C43 C44 C45 C47 C47 C47 C47 C47 C47 C48 C49 C50 C51	C30 C29 C30 C33 C34 C29 Si3 Si3 C36 C35 C36 C35 C36 C39 C38 C35 B5 C46 B5 C46 B5 C41 C42 C43 C42 C43 C46 C41 Si7 C52 Si7 C47 C48 C51 C52	116.9(2) $121.5(2)$ $120.2(2)$ $120.2(2)$ $120.1(2)$ $122.31(17)$ $120.53(16)$ $117.1(2)$ $121.2(2)$ $120.4(2)$ $120.1(2)$ $119.1(2)$ $122.0(2)$ $121.58(19)$ $116.91(19)$ $122.0(2)$ $119.7(2)$ $119.7(2)$ $119.7(2)$ $122.0(2)$ $121.8(2)$ $122.7(4(15)$ $116.96(19)$ $120.20(16)$ $121.9(2)$ $129.(2)$ $120.9(2)$ $120.9(2)$
B5 06 06 08 08 C47 B1 C10 C14 N9 C10 C14 N9 C10 C11 C13 C13 C13 C13 C14 N9 C16 C17 C18 C22	B5 B5 B5 Si7 Si7 Si7 Si7 Si7 Si7 Si7 Si7 Si7 Si7	N201 C41 N201 Si7 08 C47 C53 C47 C53 C47 C53 C53 Si7 B1 B1 C10 C11 C12 C15 C11 C15 C12 C15 C12 C13 C12 C15 C12 C13 C12 C15 C12 C13 C12 C13 C12 C13 C12 C13 C12 C13 C12 C13 C12 C13 C12 C13 C12 C13 C12 C13 C13 C13 C13 C13 C13 C13 C13 C13 C13	$\begin{array}{c} 115.49(16)\\ 107.20(15)\\ 111.22(17)\\ 105.67(14)\\ 143.93(13)\\ 113.07(7)\\ 109.47(8)\\ 106.46(8)\\ 104.60(8)\\ 111.75(8)\\ 111.58(9)\\ 140.58(13)\\ 121.11(16)\\ 120.53(16)\\ 118.07(17)\\ 122.2(2)\\ 120.1(2)\\ 122.2(2)\\ 120.1(2)\\ 122.2(2)\\ 116.86(19)\\ 120.9(2)\\ 120.3(2)\\ 122.4(2)\\ 111.61(19)\\ 112.06(19)\\ 121.3(2)\\ 116.75(19)\\ 121.9(2)\\ \end{array}$	C34 C31 C32 C31 C32 C33 C36 C40 C40 C40 C37 C38 C37 C40 C37 C42 C42 C42 C42 C42 C42 C44 C43 C44 C45 C44 C45 C48 C48 C48 C49 C50 C50 C49	C29 C30 C31 C32 C33 C34 C35 C35 C35 C36 C37 C38 C39 C40 C41 C41 C41 C41 C41 C41 C41 C41 C42 C43 C44 C45 C46 C47 C47 C47 C47 C47 C48 C49 C50	C30 C29 C30 C33 C34 C29 Si3 Si3 C36 C35 C36 C39 C38 C36 C39 C38 C35 B5 C46 B5 C41 C42 C43 C46 C41 Si7 C52 Si7 C52 Si7 C47 C48 C51	116.9(2) $121.5(2)$ $129.9(2)$ $120.2(2)$ $120.1(2)$ $121.4(2)$ $122.31(17)$ $120.53(16)$ $117.1(2)$ $121.2(2)$ $120.4(2)$ $120.1(2)$ $119.1(2)$ $122.0(2)$ $121.58(19)$ $116.91(19)$ $121.50(18)$ $122.0(2)$ $119.7(2)$ $119.7(2)$ $119.7(2)$ $120.0(2)$ $121.8(2)$ $122.74(15)$ $116.96(19)$ $120.20(16)$ $121.9(2)$ $119.8(2)$ $119.9(2)$

¹-1/2+*x*, 1/2-*y*, 1/2+*z*; ²1/2+*x*, 1/2-*y*, -1/2+*z*.

Donor-H…Acceptor	D-H, Å	H···A, Å	D…A, Å	D-H···A, °		Symmetry
C10-H10A…08	0.95	2.47	2.825(3)	102		-
C14-H14A…O2	0.95	2.44	2.793(3)	102		-
C21-H21A…O4	0.95	2.41	2.755(3)	101		1/2+x, 1/2-y, -1/2+z
C46-H46A…06	0.95	2.50	2.865(3)	103		-
C-H···Cg a	H···Cg, Å	H-Perp ^b	γ°	∠ C-H…Cg, °	C···Cg, Å	Symmetry
C13-H13A…Cg(5)	2.66	-2.62	10.17	137	3.414(2)	1-x, 1-y, 1-z
C16-H16A…Cg(4)	2.80	2.68	17.11	169	3.777(3)	1-x, 1-y, 1-z

Table 3. Hydrogen bonds and C-H $\cdots\pi$ contacts for compound 5

^a Cg: Center of gravity of ring J, Cg(5): C35/C40, Cg(4): C29/C34. ^b Perpendicular distance of H to the ring plane J.

⁶ Perpendicular distance of H to the ring plane J c Angle between Cg-H vector and ring J normal.

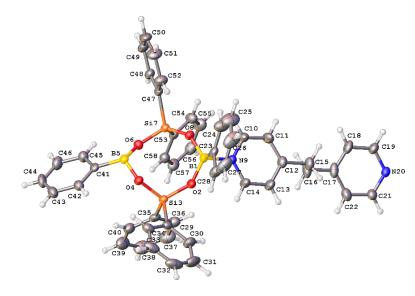


Figure 2. An ORTEP diagram of [Ph₆B₂Si₂O₄]·L₂ (5) with atom labelling. Colour identity, Yellow = B, orange = Si, grey = C, blue = N, red= O and white = H.

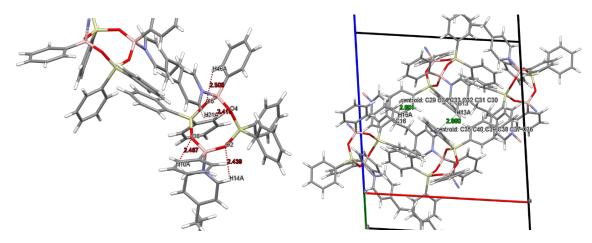


Figure 3. Two polymer chains with C-H···π and C-H···O interactions in the crystal packing of compound 5. Colour identity, pink = B, ornge = Si, grey = C, blue = N, red= O and white = H.

The B-N bond lengths in compound 5 are 1.671(3) Å and 1.702(3) Å with an average value of 1.686(3) Å. Just like compound [4], the B-N bond lengths for compound 5 are slightly longer than those of simple borosiloxane such as Ph(OSiR₂R')B{OCH₂}₃N} [24] (R or R' = Ph or CH₃) and [Bu^tSi(OPhBO)₃SiBu^t]·NC₅H₅ [19]. The Si-C bond lengths in compound 5 range 1.866(2) to 1.871(2) Å with an average bond distance of 1.868(2) Å.

The ring angles of 02-B1-08 and 04-B5-06 are $115.78(17)^{\circ}$ and $115.49(16)^{\circ}$, respectively, with a mean value of $115.64(16)^{\circ}$. The mean internal ring angle of compound 5 is higher than 109.5° expected for a tetrahedral geometry but similar to compound [4] as well as the observation reported in the literature [19]. Similarly, the ring angles of silicon; 02-Si3-

04 and 06-Si7-08 are $114.88(7)^{\circ}$ and $113.07(7)^{\circ}$, respectively, with a mean value of $113.98(7)^{\circ}$ which is also slightly higher than 109.5° for a tetrahedral silicon. The other bond angles of Si as well as the Si-C bond lengths are comparable to compounds [4] as well as other borasiloxane compounds and simple adducts in the literature [11,19,25].

Molecular interactions determine the supramolecular structure of the compound 5 (Table 3). In addition to the covalent and dative bonds found in compound 5, the crystal packing of the compound also shows noncovalent interactions C-H… π (2.80 Å) and C-H…O (2.44 Å) [26,27] as shown in Figure 3. These two interactions differ from those observed in similar compounds reported in the literature [4].

330

4. Conclusions

In this article, the successful synthesis and determination of the crystal structure of a new 1D polymer (5) adduct of 1,2di(pyridin-4-yl)ethane (L1), based on an eight-membered cyclo-1,3,3,5,7,7-hexaphenyl-1,5-dibora-3,7-disiloxane (Ph₆B₂Si₂O₄) (3) was reported here. The crystal structure of compound 5 was determined using single-crystal X-ray diffraction. The structure has intermolecular and intramolecular interactions. This novel 1D polymer has promising potential to enhance the performance and functionality of borasiloxane backbone materials. Therefore, further work is recommended to explore some functions and uses of this unique cyclo-1,3,3,5,7,7hexaphenyl-1,5-dibora-3,7-disiloxane (Ph₆B₂Si₂O₄) (3) 1D B-N adduct polymer in areas such as heterogeneous catalyst in the conversion of cooking oil to biodiesel, adsorption of heavy metals from waste water, optoelectronic applications such as Organic Light-Emitting Diodes (OLEDs), Organic Photovoltaics (OPVs) and sensor, energy storage and conversion, biomedical and biotechnology etc.

Acknowledgements

We gratefully acknowledge the financial support given to us by the Nigerian Government through the Petroleum Technology Development Fund (PTDF), the Tertiary Education Trust Fund (TETFUND), and the Rivers State University, Port Harcourt, Nigeria.

Supporting information S

CCDC-2403230 contains the supplementary crystallographic data for this paper. These data can be obtained free of charge via www.ccdc.cam.ac.uk/data-request/cif, or by e-mailing data-request/cif, or by e-mailing data-request@ccdc.cam.ac.uk, or by contacting The Cambridge Crystallographic Data Centre, 12 Union Road, Cambridge CB2 1EZ, UK; fax: +44(0)1223-336033.

Disclosure statement 📭

Conflict of interest: The authors declare that they have no conflict of interest. Ethical approval: All ethical guidelines have been adhered. Sample availability: Samples of the compounds are available from the author.

CRediT authorship contribution statement CR

Conceptualization: Okpara Sergeant Bull; Conceptualization: Okpara Sergeant Bull; Methodology: Okpara Sergeant Bull; Software: Okpara Sergeant Bull; Validation: Chioma Don-Lawson, Okpara Sergeant Bull; Formal Analysis: Okpara Sergeant Bull; Investigation: Okpara Sergeant Bull; Resources: Chioma Don-Lawson; Data Curation: Okpara Sergeant Bull; Writing - Original Draft: Okpara Sergeant Bull; Writing - Review and Editing: Okpara Sergeant Bull, Chioma Don-Lawson; Visualization: Chioma Don-Lawson; Funding acquisition: Chioma Don-Lawson; Supervision: Chioma Don-Lawson; Project Administration: Okpara Sergeant Bull.

ORCID 厄 and Email 🖾

Okpara Sergeant Bull

- bull.okpara@ust.edu.ng
- bttps://orcid.org/0000-0002-5810-1483
- Chioma Don-Lawson
- chioma.don-lawson@ust.edu.ng
- https://orcid.org/0009-0005-2593-7873

References

- [1]. Le, V.; Kim Lien, V. T.; Pham, V. T.; Tran, Q. T.; Thuy, P. T.; Ha, C. V.; Doanh, V. V.; Ha, L. T.; Hanh, C. H.; Thao, P. N.; Luc, N. Effect of extended π-conjugation on photophysical characteristics of chalcone and cinnamylideneacetophenone. *Mater. Sci. Semicond. Process.* **2023**, *162*, 107507.
- [2]. Viswanathan, T.; Gopalakrishnan, M.; Thirumoorthy, K.; Prakash, M.; Palanisami, N. Enhancement of Second-Order Nonlinear Optical Properties of Centrosymmetric Ferrocenyl Borasiloxane by a Broken-Symmetry Approach. J. Phys. Chem. C. 2021, 125 (16), 8732–8740.

- [3]. Purushothaman, P.; Mohanapriya, D.; Thenmozhi, K.; Karpagam, S. Designing a ferrocene biphenyl pyridine modified electrode for the non-enzymatic electrochemical detection of catechol. *New J. Chem.* 2024, 48 (15), 6893–6901.
- [4]. Bull, O. S.; Don-Lawson, C.; Nweke-Maraizu, U. Synthesis and Characterization of a Novel Eight-Membered Cyclo-1,3,3,5,7,7-Hexaphenyl-1,5-Dibora-3,7-Disiloxane and 4,4'-Bipyridine, 1D Adduct. *Eur. J. Chem.* **2024**, *15* (3), 232–238.
- [5]. Bull, O. S.; Don-Lawson, C. Facile Heck coupling synthesis and characterization of a novel tris(4-(pyridine-4-vinyl)phenyl)methyl silane tridentate core. *Eur. J. Chem.* **2024**, *15* (1), 71–73.
- [6]. Sergeant Bull, O.; Monsuru Adewale, S.; Okpa, E. Production of Biodiesel from Waste Cooking Oil using A Zinc-Based Metal-Organic Framework (Zn-MOF) As Catalyst. SSRG-IJAC 2024, 11 (1), 1–6.
- [7]. Bull, O.; Bull, I.; Amadi, G. Global Warming and Technologies for Carbon Capture and Storage. *jasem* 2020, 24 (9), 1671–1686.
- [8]. Bull, O.; Bull, I.; Amadi, G.; Odu, C. Covalent Organic Frameworks (COFS): A Review. J. Appl. Environ. Manag. 2022, 26 (1), 145–179.
- [9]. Bull, O. S.; George, D. M. C. Assessment of Fuel Properties of Biodiesel Obtained From African Pear (Dacryodeseludis) Seeds Oil. Int. J. Adv. Res. Sci. Eng. Technol. 2015, 2 (10), 894–898.
- [10]. Hiscock, L.; Maly, Kenneth E.; Dawe, Louise N., Synthesis, Properties, and Solid-State Structures of a Series of 6,13-Dicyanoheteropentacene Analogues: Towards New Liquid Crystalline Materials Theses and Dissertations (Comprehensive). (2018) 2073. <u>https://scholars.wlu.ca/etd/2073</u> (accessed Jan 7, 2024).
- [11]. Gopalakrishnan, M.; Thirumoorthy, K.; Bhuvanesh, N. S.; Palanisami, N. Eight membered cyclic-borasiloxanes: synthesis, structural, photophysical, steric strain and DFT calculations. *RSC. Adv.* 2016, 6 (61), 55698–55709.
- [12]. Sheepwash, E.; Zhou, K.; Scopelliti, R.; Severin, K. Self-Assembly of Arylboronate Esters with Pyridyl Side Chains. *Eur J. Inorg Chem* 2013, 2013 (14), 2558–2563.
- [13]. Beckett, M. A.; Hibbs, D. E.; Hursthouse, M. B.; Malik, K.; Owen, P.; Varma, K. cyclo-Boratrisiloxane and cyclo-diboratetrasiloxane derivatives and their reactions with amines: crystal and molecular structure of (p-BrC6H4BO)2(Ph2SiO)2. J. Organomet. Chem. 2000, 595 (2), 241–247.
- [14]. Bull, O. S.; Okpa, E. Application of Green Chemistry for the One-pot Preparation of Tris (4-bromophenyl) Chlorosilane. SSRG-IJAC 2023, 10 (2), 1–5.
- [15]. Bull, O. S. Silicon-Containing COFs and MOFs for CO2 Capture. Imperial College London 2018. <u>https://doi.org/10.25560/83674</u> (accessed Jan 7, 2024).
- [16]. Gontarczyk, K.; Durka, K.; Klimkowski, P.; Luliński, S.; Serwatowski, J.; Woźniak, K. Synthesis and characterization of di-, tri- and tetraboronic acids based on phenyl- and thienylsilane cores. J. Organomet. Chem. 2015, 783, 1–9.
- [17]. Brisdon, B. J.; Mahon, M. F.; Molloy, K. C.; Schofield, P. J. Synthesis and structural characterization of cycloborasiloxanes: The X-ray crystal structures of cyclo-1,3,3,5,5-pentaphenyl-1-bora-3,5-disiloxane and cyclo-1,3,3,5,7,7-hexaphenyl-1,5-dibora-3,7-disiloxane. *J. Organomet. Chem.* **1992**, 436 (1), 11–22.
- [18]. Foucher, D. A.; Lough, A. J.; Manners, I. Synthesis, properties, and the ring-ring transformation reactions of cyclic siloxanes incorporating skeletal boron atoms: x-ray crystal structures of the strained boracyclotrisiloxane (PhBO)(Ph2SiO)2 and the boracyclo tetrasiloxane (PhBO)(Ph2SiO)3. *Inorg. Chem.* **1992**, *31* (14), 3034– 3043.
- [19]. Ferguson, G.; Lawrence, S. E.; Neville, L. A.; O'Leary, B. J.; Spalding, T. R. Synthetic and X-ray diffraction studies of borosiloxane cages [R'Si(ORBO)3SiR'] and the adducts of [ButSi{O(PhB)O}3SiBut] with pyridine or N,N,N',N'-tetramethylethylenediamine. *Polyhedron* 2007, 26 (12), 2482–2492.
- [20]. O'Dowd, A. T.; Spalding, T. R.; Ferguson, G.; Gallagher, J. F.; Reed, D. Synthesis and crystal structure of the novel borosilicate cage compound [B(OSiPh2OSiPh2O)3B]. J. Chem. Soc., Chem. Commun. 1993, 1816–1817.
- [21]. Baykov, S. V.; Mikherdov, A. S.; Novikov, A. S.; Geyl, K. K.; Tarasenko, M. V.; Gureev, M. A.; Boyarskiy, V. P. π-π Noncovalent Interaction Involving 1,2,4- and 1,3,4-Oxadiazole Systems: The Combined Experimental, Theoretical, and Database Study. *Molecules* **2021**, *26* (18), 5672–5686.
- [22]. Tskhovrebov, A. G.; Novikov, A. S.; Odintsova, O. V.; Mikhaylov, V. N.; Sorokoumov, V. N.; Serebryanskaya, T. V.; Starova, G. L. Supramolecular polymers derived from the PtII and PdII schiff base complexes via C(sp2)-H...Hal hydrogen bonding: Combined experimental and theoretical study. J. Organomet. Chem. 2019, 886, 71–75.
- [23]. Nenajdenko, V. G.; Shikhaliyev, N. G.; Maharramov, A. M.; Bagirova, K. N.; Suleymanova, G. T.; Novikov, A. S.; Khrustalev, V. N.; Tskhovrebov, A. G. Halogenated Diazabutadiene Dyes: Synthesis, Structures, Supramolecular Features, and Theoretical Studies. *Molecules* 2020, 25 (21), 5013–5027.

- [24]. Ferguson, G.; Lough, A. J.; Sheehan, J. P.; Spalding, T. R. Structure of 2-(diphenylmethylsiloxy)-2-phenyl-1,3,2-oxazaborinane. Acta Crystallogr C. Cryst Struct Commun 1991, 47 (2), 379–381.
- [25]. Foucher, D. A.; Lough, A. J.; Manners, I. Synthesis, Properties, and the Ring-Ring Transformation Reactions of Cyclic Siloxanes Incorporating Skeletal Boron Atoms: X-Ray Crystal Structures of the Strained Boracyclotrisiloxane (PhBO)(Ph2SiO)2 and the Boracyclotetra siloxane (PhBO)(Ph2SiO)3. *Inorg. Chem.* **1992**, *31* (14), 3034–3043.
- [26]. Arunan, E.; Desiraju, G. R.; Klein, R. A.; Sadlej, J.; Scheiner, S.; Alkorta, I.; Clary, D. C.; Crabtree, R. H.; Dannenberg, J. J.; Hobza, P.; Kjaergaard,



H. G.; Legon, A. C.; Mennucci, B.; Nesbitt, D. J. Definition of the hydrogen bond (IUPAC Recommendations 2011). *Pure Appl. Chem.* **2011**, *83* (8), 1637–1641.

[27]. Sarveswari, S.; Srikanth, A.; Arul Murugan, N.; Vijayakumar, V.; Jasinski, J. P.; Beauchesne, H. C.; Jarvis, E. E. Synthesis, characterization of (3E)-1-(6-chloro-2-methyl-4-phenyl quinolin-3-Yl)-3-aryl prop-2en-1-ones through IR, NMR, single crystal X-ray diffraction and insights into their electronic structure using DFT calculations. *Spectrochim. Acta A: Mol. Biomol. Spectrosc.* **2015**, *136*, 1010–1017.

EVINC Copyright © 2024 by Authors. This work is published and licensed by Atlanta Publishing House LLC, Atlanta, GA, USA. The full terms of this license are available at https://www.eurichem.com/index.php/eurichem/terms and incorporate the Creative Commons Attribution-Non Commercial (CC BY NC) (International, v4.0) License (https://creativecommons.org/licenses/by-nc/4.0). By accessing the work, you hereby accept the Terms. This is an open access article distributed under the terms and conditions of the CC BY NC License, which permits unrestricted non-commercial use, distribution, and reproduction in any medium, provided the original work is properly cited without any further permission from Atlanta Publishing House LLC (European Journal of Chemistry). No use, distribution, or reproduction is permitted which does not comply with these terms. Permissions for commercial use of this work beyond the scope of the License (https://www.eurichem.com/index.php/eurichem/terms) are administered by Atlanta Publishing House LLC (European Journal of Chemistry).